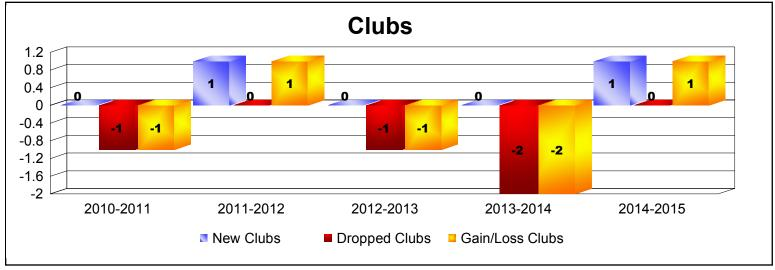
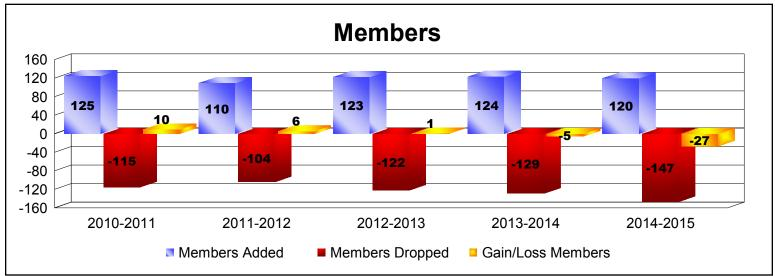
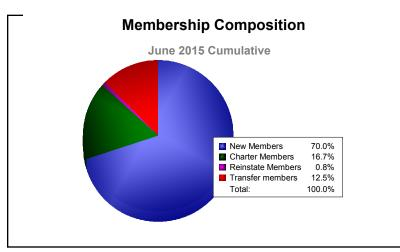
District 202 D

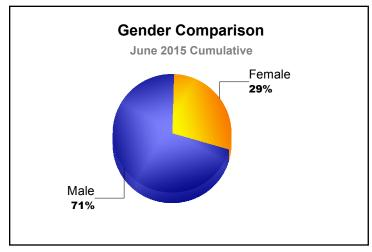
As of June 2015 Cumulative

Year	New Clubs	Dropped Clubs	Gain/ Loss Clubs	New Members	Charter Members	Reinstate Members	Transfer Members	Total Member Added	Total Members Dropped	Gain/ Loss Members
2010-2011	0	-1	-1	106	0	5	14	125	-115	10
2011-2012	1	0	1	82	20	0	8	110	-104	6
2012-2013	0	-1	-1	95	5	2	21	123	-122	1
2013-2014	0	-2	-2	113	2	0	9	124	-129	-5
2014-2015	1	0	1	84	20	1	15	120	-147	-27
Average	0	-1	0	96	9	2	13	120	-123	-3









MBR0065 Page 1 of 1 7/23/2015 9:09:20AM